## ຄະນະພັດທະນາຊິນນະບິດ ແລະ ລຶບລ້າງຄວາມທຸກຍາກຢູ່ຂັ້ນສູນກາງ

**National Committee for Rural Development and Poverty Eradication** 



ກອງທຶນຫຼຸດຕ່ອນຄວາມທຸກຍາກ Poverty Reduction Fund

ໂຄງການປັບປຸງຊີວິດການເປັນຢູ່ ເພື່ອຄ້ຳປະກັນດ້ານ ໂພຊະນາການ Livelihood Opportunity and Nutrition Gains

# MONITORING AND EVALUATION







# $\underline{\mathsf{M}}$ onitoring and $\underline{\mathsf{E}}$ valuation

Monitoring: Process of continuously collecting information about the progress of the Activities & Output



**Evaluation:** Process periodic collection of information to measure the **Outcomes** and **Impacts** and effectiveness of the activities

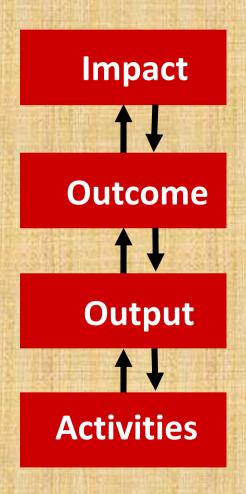


To monitor project benefits and evaluate them in order to draw recommendations for ensuring the further project benefits.

# Data



#### Level of Indicator



- Goal or impact: 3<sup>rd</sup> Level
   Results Indicators
- Purpose or outcomes: 2<sup>nd</sup>
   Level Results Indicators
- Outputs: 1<sup>st</sup> Level Results Indicators
- Activities under Work Plans

## Outputs: 1st Level Results Indicators

- Physical progress, quantitative (numbers and percentages
  - Number of persons trained
  - Number of SHG formed
  - Number of active savers/borrowers from SHG
  - Number of VNC established




#### Purpose (outcomes): 2<sup>nd</sup> Level Results Indicators

- Number of SHG operational/functional
- Number of farmers adopting technology recommended by project
- Number of Farmers reporting increase in income
- Number of households with improved nutrition

# Goal (impact): 3<sup>rd</sup> Level Results Indicators

- Number of HHs with improved in household assets
- Reduction in Poverty
- Reduction in the prevalence of child malnutrition



### PRF LONG LOG-FRAME Indicator

- 1. Direct Project Beneficiaries: 24,600 Quarterly
  - i. At least 50% should be women
- 2. Decision-making on allocation of grant resources involve at least 50% women, and 60% poorest community members-Quarterly
- 3. 60% of targeted HHs that adopt improved pro-nutrition livelihood activities -Final Evaluation by PRF

#### **Component-1**

- 1. 260 Self-Help Groups supported-Quarterly
- 2. 60% of SHGs getting satisfactory performance rating-Quarterly
- 50% of leadership positions in SHGs that are held by women-Quarterly
- 4. 70% of SHGs that express satisfaction with quality of services provided-Baseline and Final Impact survey by firm

## PRF LONG LOGFRAME Indicator

#### **Component-2: Community Asset Creation**

- type of livelihood activities supported by seed grants- Quarterly
- 2. 70% of SHG members reporting increased livelihood opportunities-Baseline and Final Impact survey by firm
- 3. 10% increase in income of SHG members Baseline and Final Impact survey by firm

#### PRF LONG LOGFRAME Indicator

#### Component-3: pro-nutrition livelihood activities

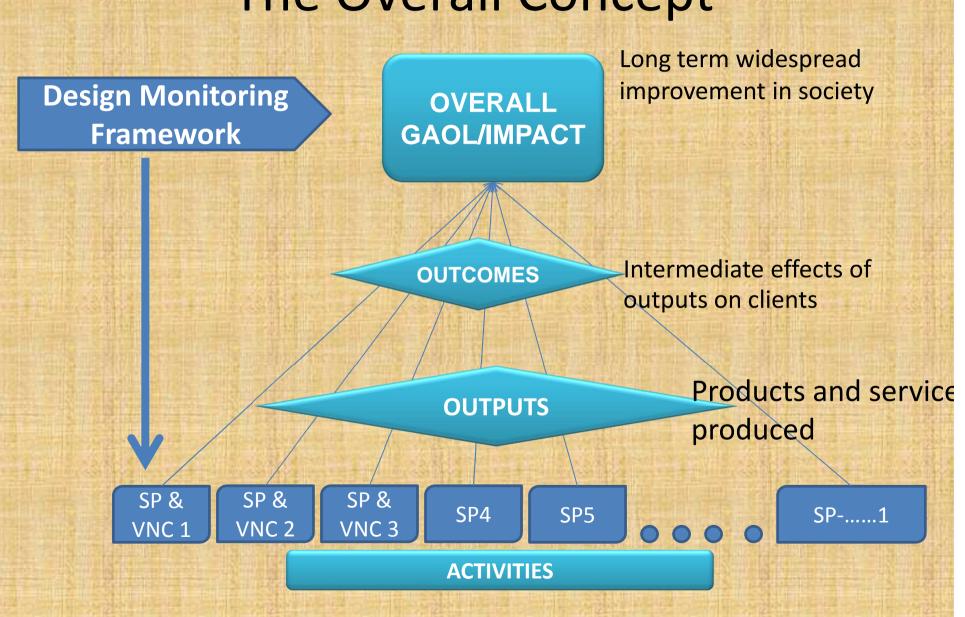
- type of nutrition activities supported by project-Quarterly
- 2. Behavior change strategy related to nutrition with links to livelihoods, designed and rolled out in target villages- Quarterly
- 50% % of women in SHGs that have introduced a more balanced diet-Baseline and Final Impact survey by firm

#### PRF LONG LOGFRAME Indicator

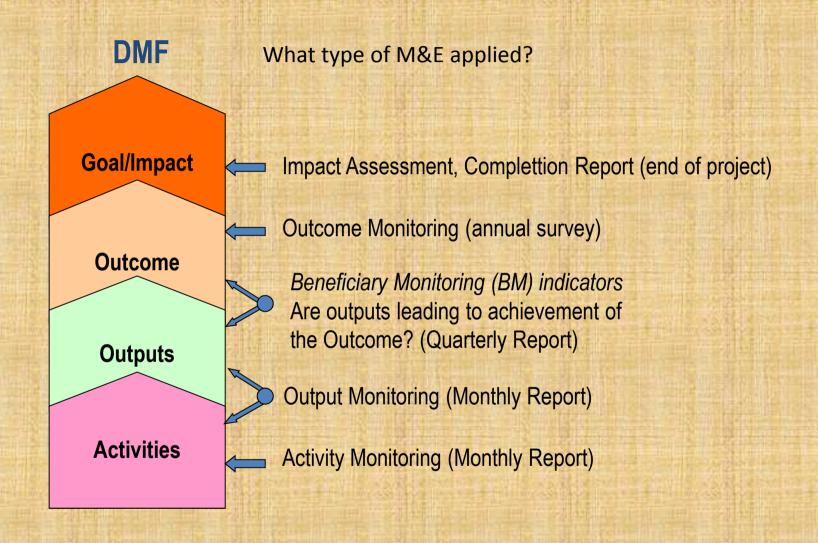
#### **Component-4: Monitoring and Impact Evaluation**

- 1. 3 Annual Progress reports prepared on time
- 2. MIS improved to produce necessary information for monitoring program effectiveness and results

# The Overall Concept



#### **M&E CONCEPT**



# Activity Monitoring Output Monitoring Impact Monitoring Monitoring Outcome Types of Monitoring

### **M&E MATRIX**

| DMF Elements | Indicator<br>(including<br>targets) | Reference                         | Data source                 | Frequency of collection | Responsibilty of collection        | Collection<br>methods            |
|--------------|-------------------------------------|-----------------------------------|-----------------------------|-------------------------|------------------------------------|----------------------------------|
| Impact       | 3 <sup>rd</sup> level               | Baseline                          |                             | Project completion      | 3 <sup>rd</sup> parties/<br>donors | Baseline/Impact<br>Survey        |
| Outcomes     | 2 <sup>nd</sup> level               | Baseline                          | M&E and progress report     | Annually                | National level                     | Outcome<br>monitoring/<br>survey |
| Outputs      | 1 <sup>st</sup> level               | Baseline                          | Progress Report             | Quarterly               | Provincial level                   | Output<br>monitoring<br>sheets   |
| Activities   | Activity indicators                 | AWPB/Subproje<br>ct Activity Plan | Physical<br>Progress Report | Monthly                 | District level                     | Activity<br>Monitoring<br>sheets |

# **Activity Monitoring**

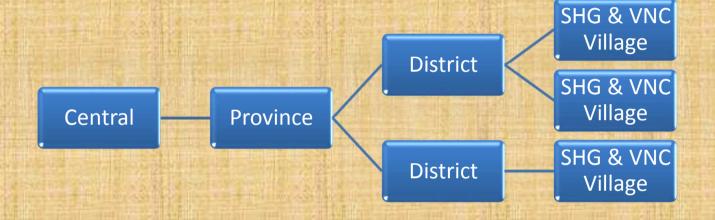
- Annual Work Plan and Budget
- Subproject Plans
- VCN Investment Plans

# **Output Monitoring**



A results-based monitoring system should provide timely and relevant feedback to project staff on the quality of the activities as well as progress toward achieving established end-line output targets for all activities.

# **Level of Output Monitoring**



Data Processing & Report

**Data Summarization** 

**Data Collection** 

# Outcome and Impact Monitoring

- Baseline of project
- PRA of Target Villages
- Annual Outcome
   Assessment Survey
- Impact Assessment Survey

